

Address: Carlisle Brass Ltd Parkhouse Road Carlisle CA3 0JU Contact Us: 01228 511030 www.carlislebrass.com



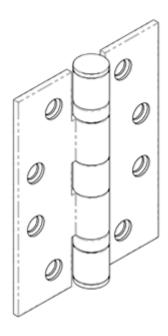
# **Enduro Grade 13 Ball Bearing Hinge**

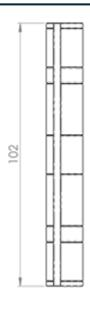
#### **Product Images**

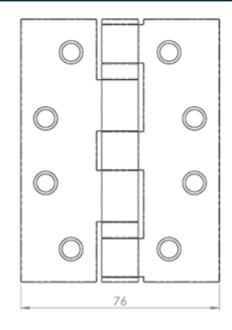


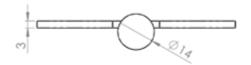
#### Description

Grade 13 Ball Bearing Hinge, Square (Max Load 120kg). The most popular type of door hinge on the market today. These are a perfect choice for when you have doors of 40mm or 44mm firecheck, internal or external. They have a CE mark and are Certifire tested. Suitable for industrial, commercial and domestic use. Ball bearing hinges have always been very popular for their smooth operation, durability, long lasting design and ability to carry heavier loads than washered hinges. For standard internal residential doors a pair of hinges is adequate; however fitting 3 hinges per door has its advantages. It will look aesthetically pleasing and from a practical viewpoint it helps spread the load evenly and will help to overcome twisting or warping. This can sometimes happen to doors over a period of time where heat and moisture are a factor.











 $\frac{\text{HIN}\,1433/13}{\text{This drawing is the property of Carlisle Brass Limited, all design rights reserved}$ 

## Specification















### **Additional Information**

Short Description	Grade 13 Ball Bearing Hinge, Square
SKU	HIN1433/13EBP
Certifire	CF339
Standard	EN1935
CE Marked	Yes
Kitemarked	Yes
Brands	Eurospec
Finishes	Electro Brassed
Options	Square
Sizes	102mm x 76mm x 3mm
Technical	5,26,36,21,19,22,40
Line Drawings	HIN1433.PDF
Unit of Sale	Pair

