OXF-TUMBLER-PC: Tumbler Holder

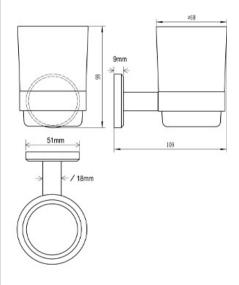
Single Toothbrush Holder, Frosted Glass Tumbler, Wall Mounted Polished Chrome Finish





Product Dimensions (All dimensions are in millimeters unless otherwise indicated) We reserve the right to amend where necessary and without any prior notice.

 ${\tt Base\ Diameter: 51\ |\ Base\ Height: 9\ |\ Projection: 109\ |\ Height\ of\ Tumbler: 98\ |\ Diameter\ of\ Tumbler: 68}$





Supplied as:

- Single Tumbler holder
- All fixing screws and fasteners

Available Finishes









Polished Chrome

Antique Bronze

Matt Black

Satin Brass

Products in the Set















Towel Rail 45cms OXF-TOWEL-45-PC

Towel Rail 60cms OXF-TOWEL-60-PC

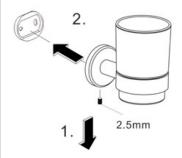
Toilet Roll Holder OXF-PAPER-PC

Robe Hook OXF-HOOK-S-PC

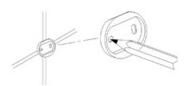
OXF-RING-PC

Soap Dispenser OXF-SOAP-PC

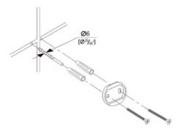
Installation Instructions



1. Loosen the set screw on the accessory and remove the backing plate. Position the accessory against the wall and mark outline with pencil.



Position the backing plate flat side down on the wall and mark holes with pencil.



3. Mount to drywall

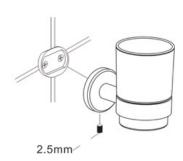
Predrill holes on the wall to fit wall anchors.

(15/64" Drill bit recommened).

Insert wall anchors into the wall.

Position backing plate flat side down over the anchors and install screws. Mount to wood

If installing on wood surface, use wood screws. (No anchors required).



4.

Slide the accessory onto the backing plate and tighten the set screw using Allen Key provided.

+44 (0)1384 457 900 www.m-marcus.com info@m-marcus.com