# **OXF-TOWEL-45-BLK: Towel Rail**

Towel Bar Rail, Wall Mounted for Bathroom and Kitchen 45cm Black Finish

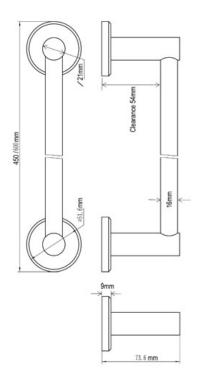




**Product Dimensions** (All dimensions are in millimeters unless otherwise indicated)

We reserve the right to amend where necessary and without any prior notice.

Base Diameter : 51 | Base Height : 9 | Projection : 74 | Length : 450 | Tube Diameter : 16





### Supplied as:

- Single Towel Rail
- All fixing screws and fasteners

#### **Available Finishes**







Antique Bronze



Polished Chrome



Satin Brass

## **Products in the Set**



Towel Rail 60cms
OXF-TOWEL-60-BLK



Toilet Roll Holder OXF-PAPER-BLK



Robe Hook
OXF-HOOK-S-BLK



Towel Ring
OXF-RING-BLK



Tumbler Holder
OXF-TUMBLER-BLK



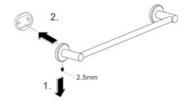
Soap Dispenser OXF-SOAP-BLK

+44 (0)1384 457 900

www.m-marcus.com

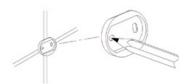
info@m-marcus.com

#### **Installation Instructions**



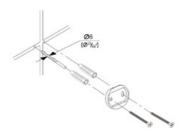
1.

Loosen the set screw on the accessory and remove the backing plate. Position the accessory against the wall and mark outline with pencil.



2

Position the backing plate flat side down on the wall and mark holes with pencil.



3.

Mount to drywall

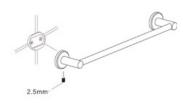
Predrill holes on the wall to fit wall anchors.

(15/64" Drill bit recommened).

Insert wall anchors into the wall.

Position backing plate flat side down over the anchors and install screws. Mount to wood

If installing on wood surface, use wood screws. (No anchors required).



4.

Slide the accessory onto the backing plate and tighten the set screw using Allen Key provided.

Repeat Steps 1 to 4 for the other backing plate

+44 (0)1384 457 900 www.m-marcus.com info@m-marcus.com