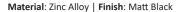
# **CHE-HOOK-S-BLK: Robe Hook**

Bathroom Towel Robe Hook, Clothes and Coat Hook, Wall Mounted, Black Finish

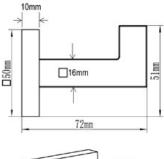


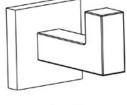


**Product Dimensions** (All dimensions are in millimeters unless otherwise indicated)

We reserve the right to amend where necessary and without any prior notice.

Base : 50 X 50 | Base Height : 10 | Projection : 72 | Height : 51 | Tube Diameter : Square of 16









### Supplied as:

- Robe Hook
- All fixing screws and fasteners

#### **Available Finishes**



Matt Black



Antique Bronze



Polished Chrome



Satin Brass

## **Products in the Set**













Towel Rail 45cms
CHE-TOWEL-45-BLK

Towel Rail 60cms
CHE-TOWEL-60-BLK

Toilet Roll Holder CHE-PAPER-BLK

Towel Ring CHE-RING-BLK

Tumbler Holder
CHE-TUMBLER-BLK

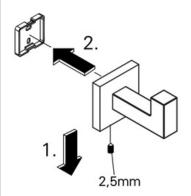
Soap Dispenser CHE-SOAP-BLK

+44 (0)1384 457 900

www.m-marcus.com

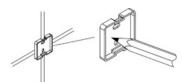
info@m-marcus.com

#### **Installation Instructions**



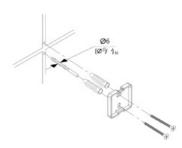
1.

Loosen the set screw on the accessory and remove the backing plate. Position the accessory against the wall and mark outline with pencil.



2.

Position the backing plate flat side down on the wall and mark holes with pencil.



3.

Mount to drywall

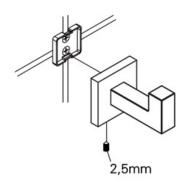
Predrill holes on the wall to fit wall anchors.

(15/64" Drill bit recommened).

Insert wall anchors into the wall.

Position backing plate flat side down over the anchors and install screws. Mount to wood

If installing on wood surface, use wood screws. (No anchors required).



4.

Slide the accessory onto the backing plate and tighten the set screw using Allen Key provided.

+44 (0)1384 457 900 www.m-marcus.com info@m-marcus.com