CHE-RING-BLK: Towel Ring

Towel Ring, Wall Mounted for Kitchen and Bathroom, Bath Towel Holder, Hand Towel Ring Black Finish

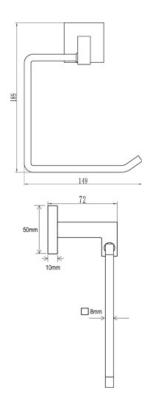
Material: Zinc Alloy | Finish: Matt Black



Product Dimensions (All dimensions are in millimeters unless otherwise indicated)

We reserve the right to amend where necessary and without any prior notice.

Base: 50 X 50 | Base Height: 10 | Projection: 72 | Length: 149 | Height including Base: 189 | Tube Diameter: Square of 8





Supplied as:

- Towel Ring
- All fixing screws and fasteners

Available Finishes







Antique Bronze



Polished Chrome



Satin Brass

Products in the Set











Tumbler Holder



Towel Rail 45cms CHE-TOWEL-45-BLK

Towel Rail 60cms CHE-TOWEL-60-BLK

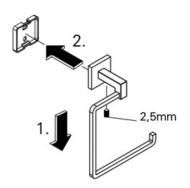
Toilet Roll Holder CHE-PAPER-BLK

Robe Hook CHE-HOOK-S-BLK

CHE-TUMBLER-BLK

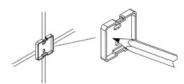
Soap Dispenser CHE-SOAP-BLK

Installation Instructions



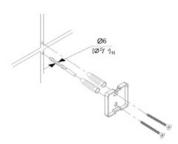
1.

Loosen the set screw on the accessory and remove the backing plate. Position the accessory against the wall and mark outline with pencil.



2

Position the backing plate flat side down on the wall and mark holes with pencil.



3

Mount to drywall

Predrill holes on the wall to fit wall anchors.

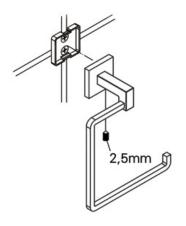
(15/64" Drill bit recommened).

Insert wall anchors into the wall.

Position backing plate flat side down over the anchors and install screws.

Mount to wood

If installing on wood surface, use wood screws. (No anchors required).



4.

Slide the accessory onto the backing plate and tighten the set screw using Allen Key provided.