CHE-PAPER-PC: Toilet Roll Holder

Toilet Roll Holder, Wall Mounted Polished Chrome Finish

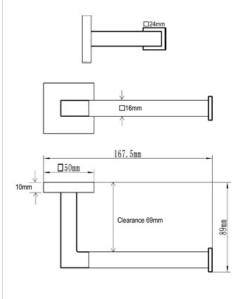
Material: Zinc Alloy | Finish: Polished Chrome



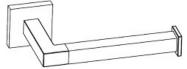
Product Dimensions (All dimensions are in millimeters unless otherwise indicated)

We reserve the right to amend where necessary and without any prior notice.

Base: 50 X 50 | Base Height: 10 | Projection: 89 | Length: 167 | Tube Diameter: Square of 16







Supplied as:

- Toilet Roll Holder
- All fixing screws and fasteners

Available Finishes











Products in the Set













Towel Rail 45cms CHE-TOWEL-45-PC

Towel Rail 60cms CHE-TOWEL-60-PC

Robe Hook CHE-HOOK-S-PC

Towel Ring CHE-RING-PC **Tumbler Holder** CHE-TUMBLER-PC

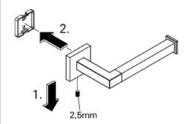
Soap Dispenser CHE-SOAP-PC

+44 (0)1384 457 900

www.m-marcus.com

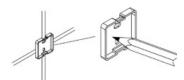
info@m-marcus.com

Installation Instructions



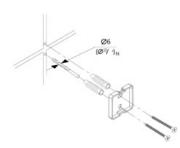
1.

Loosen the set screw on the accessory and remove the backing plate. Position the accessory against the wall and mark outline with pencil.



2

Position the backing plate flat side down on the wall and mark holes with pencil.



3.

Mount to drywall

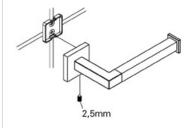
Predrill holes on the wall to fit wall anchors.

(15/64" Drill bit recommened).

Insert wall anchors into the wall.

Position backing plate flat side down over the anchors and install screws. Mount to wood

If installing on wood surface, use wood screws. (No anchors required).



4

Slide the accessory onto the backing plate and tighten the set screw using Allen Key provided.

+44 (0)1384 457 900 www.m-marcus.com info@m-marcus.com