CAM-SOAP-PC: Soap Dispenser

Soap Dispenser, Frosted Glass with high quality STS pump, Wall Mounted, Polished Chrome Finish

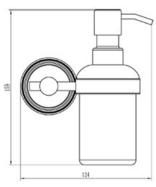


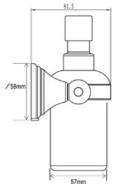


Product Dimensions (All dimensions are in millimeters unless otherwise indicated)

We reserve the right to amend where necessary and without any prior notice.

Base Diameter: 58 | Projection: 82 | Height: 159 | Diameter of Dispenser: 57







Supplied as:

- Soap Dispenser
- All fixing screws and fasteners

Available Finishes





Polished Chrome

Antique Bronze

Products in the Set













Towel Rail 45cms
CAM-TOWEL-45-PC

Towel Rail 60cms CAM-TOWEL-60-PC

Toilet Roll Holder CAM-PAPER-PC

Robe Hook
CAM-HOOK-D-PC

Towel Ring
CAM-RING-PC

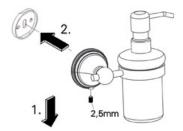
Tumbler Holder CAM-TUMBLER-PC

+44 (0)1384 457 900

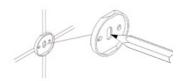
www.m-marcus.com

info@m-marcus.com

Installation Instructions

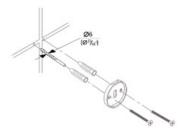


Loosen the set screw on the accessory and remove the backing plate. Position the accessory against the wall and mark outline with pencil.



2

Position the backing plate flat side down on the wall and mark holes with pencil.



3.

Mount to drywall

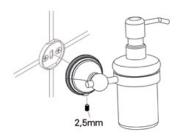
Predrill holes on the wall to fit wall anchors.

(15/64" Drill bit recommened).

Insert wall anchors into the wall.

Position backing plate flat side down over the anchors and install screws. Mount to wood

If installing on wood surface, use wood screws. (No anchors required).



4.

Slide the accessory onto the backing plate and tighten the set screw using Allen Key provided.

+44 (0)1384 457 900 www.m-marcus.com info@m-marcus.com